

ENVIRONMENTAL MONITORING & CONTROL

HLX-Sens



Measure,

Control and Log Data

A SIGNERU ENTER



HLX-Sens

- TRANSMITTER
- DISPLAY
- METER
- CONTROLLER

in one

HLXSens is a new line of modern industrial devices, which integrates transmitters, displays, meters and controllers functionalities. Using the latest miniaturisation technologies these compact devices are able to be equipped with two independent universal inputs, two binary or two analogue outputs, as well as communication port RS-485 with Modbus protocol.



Within the **HLXSens** range, models 200 and 400 have integrated temperature and relative humidity sensor. As well as an exceptionally wide working temperature range ($-30 \div +120^{\circ}$ C) they are also equipped with mathematical functions, which make it possible to transform measured values into others, e.g. to calculate dew point, sum or difference of two measured values.

A large built-in display and output signals mean that the **HLXSens** units find applications in control systems. There are many industrial applications, where **HLXSens** can act as stand-alone controller. It can also cooperate with master devices via Modbus protocol, being part of big network, which makes it perfect device for distributed monitoring system.

Applications

- food processing industry
- building HVAC automation
- warehouses, cold rooms
- glasshouses, breeding
- factories and manufacturing
- museums, archives, galleries
- server rooms, air-conditioned rooms
- weather stations







Measurement

HLX-Sens



The primary functionality of **HLXSens** is taking measurements. Depending on needs and requirements, this compact device is equipped with top quality, precise and stable temperature and humidity sensors and/or with universal inputs that are standard for industrial automation. Thanks to its equipment the device guarantees a very high level of measurement reliability. Both version of probes - integrated and cable ones - are made of stainless steel. The sensors are protected with a replaceable PTFE or stainless steel mesh filter. The filter type is adjusted to a particular version of the probe.

Control



A proper reaction of a controller is triggered by measured values interpretation, which impacts the state of output signals. Users can choose between binary outputs and analogue outputs (current and voltage ones) to adjust their model to the requirements of a specific application. Due to that the device is characterised by a wide range of various outputs and the possibility of applying them in one unit. As a consequence, the **HLXSens** meters can be used for digital or proportional controlling, and for combining both functions in one device as well.

Communication



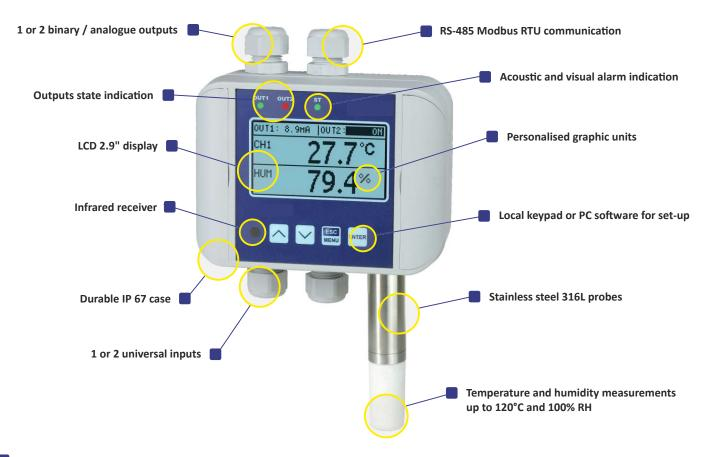
What is required in case of more advanced measuring and controlling networks is communication between devices. For such applications we offer the RS-485 interface which is standard equipment supporting the Modbus RTU protocol. The free S-Config software is used for communication functionalities that facilitate the device's remote configuration without the need to use a local keyboard. Measured values and output states are shared in the Slave mode. It concerns more advanced applications with existing or required central steering and visualisation systems for the devices in the **HLXSens**line.







Main features



- 1 or 2 measuring channels available, with or without a probe
- Integrated, separable or cable probes made of 316L steel, used for temperature or temperature and humidity measurements
- Replaceable filter made of PTFE or 316L mesh, 25 μm
- Universal inputs of a very wide spectrum of analogue signal types (I, U, RTD, TC)
- Binary and analogue outputs for indicating and controlling (1 or 2 E REL, I, U)
- Very clear 2.9" LCD display
- Indication of 1, 2, or 4 parameters on one screen
- Individual descriptions of measuring channels
- Optional elaboration of personalised graphic units, displayed at measurements (e.g.: m³, l/h, kPa, °F, etc.)
- Standard equipment: RS-485 Modbus RTU interface for integration with superordinate visualisation or control systems
- Device configuration performed by means of local buttons, optional remote controller or free S-Config 2 software
- Operating temperature: -30°C ÷ +80°C
- IP rate protection: IP 67 (version without display), IP 65 (version with display)

Typical measurements





temperature



humidity



dew point

for universal inputs, e.g.:



barometric pressure



flow



ŗ



... and many more

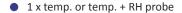
рН

redox

A wide range of possibilities

Thanks to the universal device construction it is possible to apply 1 or 2 independent measuring channels. The most common type equipped with a probe (integrated or cable one) measures temperature or temperature and humidity in the sensor area, or on the installation in case of choosing cable probes. Regardless of the above, in case of a two-channel device a user can connect an external sensor by means of another, universal measuring input. If there is no need to apply constructions equipped with probes, both measuring inputs in the device can be used to connect external sensors installed directly on external industrial installations.

Inputs configuration



- 1 x temp. or temp. + RH probe
- 1 x universal (U, I, RTD, TC)
- 1 x universal (U, I, RTD, TC)
- 2 x universal (U, I, RTD, TC)









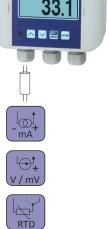
°C + RH













HLXSens 100

Exemplary outputs configuration



- 2 x E REL
- 1 x RS-485



- 1 x AO (0-10V)
- 1 x E REL
- 1 x RS-485



- 1 x AO (0/4-20 mA)
- 1 x E REL
- 1 x RS-485



- 2 x AO (0-10V) or
- 2 x AO (0/4-20 mA)
- 1 x RS-485

Wiring within available glands is customised depending on fitter's requirements.

Technical data

HLX-Sens















Line	HLXSens 100	HLXSens 200		HLXSens 400	HLXSens 600		
Model	QM-100	QM-211	QM-212	QM-213	QM-421 / QM-422	QM-612	QM-621 / QM-622
Power supply				24V DC (11 ÷ 36V DC)	, power consumption: 2.5 W max.		
Display	none or graphic LCD, 128 x 64 points, with backlight						
Type of probe	none	radial integrated, length 40 mm, Ø 18 mm, stainless steel 316L, PTFE filter cap	radial integrated, length 90 mm, Ø 18 mm, stainless steel 316L, PTFE filter cap	radial integrated, length 145 mm, Ø 18 mm, stainless steel 316L, PTFE filter cap	axial integrated, L=200 or 300 mm, Ø 12 mm, stainless steel 316L probe and filter cap	cable probe L=90 mm, Ø 18 mm, stainless steel 316L, PTFE filter cap	cable probe L=200 or 300 mm, Ø 12 mm, stainless steel 316L probe and filter cap
Probe parameters	none	temp.: measuring range -30 ÷ 80°C, typ.err. ±0.5°C @ -10 ÷ 80°C temp. & humidity: measuring range -30 ÷ 80°C, typ.err. ±0.2°C @ 10 ÷ 60°C (±0.4°C @ -30°C; ±0.7°C @ 120°C); 0 ÷ 100% RH; typ.err. ±1.8% RH (10 ÷ 90% @ 25°C)		temp.: measuring range -50 ÷ 120°C; typ.err. ±0.5°C @ -10 ÷ 85°C temp. & humidity: measuring range -40 ÷ 120°C; typ.err. ±0.2°C @ 10 ÷ 60°C (±0.4°C @ -30°C, ±0.7°C @ 120°C); 0 ÷ 100% RH; typ.err. ±1.8% RH (10 ÷ 90% @ 25°C)		temp.: measuring range -50 ÷ 120°C; typ.err. ±0.5°C @ -10 ÷ 80°C ty: temp. measuring range -40 ÷ 120°C; typ.err. ±0.2°C @ 10 ÷ 60°C (±0.4°C @ -30°C humidity measuring range 0 ÷ 100% RH; typ.err. ±1.8% RH (10 ÷ 90% @ 25°C)	, ±0.7°C @ 120°C);
Connector & cable type		none				gland or 4 pin M12 connector, cable, PUR or TPU covered (operating temp30 \div +80°C) or TPE covered (operating temp30 \div +120°C)	gland, cable 3m max., PUR covered, operating temp30 ÷ +80°C or TPE covered, operating temp30 ÷ +120°C
Number of inputs	1 or 2 universal 0 or 1 universal						
Type of universal inputs	current: 0/4-20 mA; voltage: 0/1-5 V, 0/2-10V, 0-60 mV, 0-75 mV, 0-100 mV, 0-150 mV; RTD: Pt100, Pt500, Pt1000, measuring range: -100°C ÷ 600°C; thermocouple: type K, S, J, T, N, R, B, E; measuring ranges: -200°C ÷ +1370°C (K); -50°C ÷ +1768°C (S); -210°C ÷ +1200°C (J); -200°C ÷ +400°C (T); -200°C ÷ +1300°C (N); -50°C ÷ +1768°C (R); +250°C ÷ +1820°C (B); -200°C ÷ +1000°C (E) accuracy: 0.1% @25°C ± one digit (inputs: current, voltage, milivoltage, thermoresistance, thermocouple K, J, E); 0.2%@ 25°C (thermocouple S, T, R, B)						
Binary outputs	0, 1 or 2 electronic NO relays, 24V AC/35V DC, max. 200 mA						
Analogue outputs	0, 1 or 2: active current: operating range 0/4-20 mA (0-24 mA max.); passive current: isolated, operating range 4-20 mA (2.8-24 mA max.); active voltage: operating range 0/1-5V, 0/2-10V (0-11V max.)						
Communication interface		RS-485, 8N1 and 8N2, 1200 bit/s ÷ 115200 bit/s, Modbus RTU, not galvanically isolated					
Operating temperature		-30°C ÷ +80°C, case with electronics (out of range -20 ÷ +70°C LCD and IR receiver turn off)					
Protection class	IP 67 (version without display); IP 65 (version with display)						
Case		wall mounted, 120 x 90 x 50 mm, material: ASA LURAN + polycarbonate					

Data presentation



No display version, LED signalling



One measurement display mode



Two measurements display mode



Four measurements display mode



Menu display mode



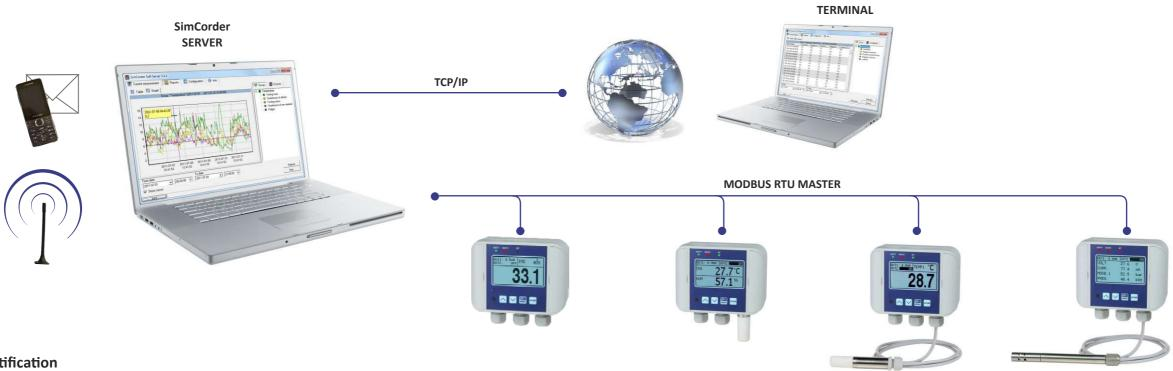
Device status information

Visualisation & utility software

HLX-Sens

SimCorder Soft

SimCorder Soft communicates with external devices using the RS-485 interface with the Modbus RTU protocol and reads measurement data from the above devices. A computer may be connected directly to the network of devices or via the internet. In case of the latter, an RS-485 Ethernet converter is necessary. This software enables sound and visual alerts (e.g. in case the temperature is too high in the cooler, excessive humidity, insufficient flow etc.). The system can be configured so that each alert evokes a particular response of selected signalling modules. Any changes in the device settings as well as reading of measurements is completed remotely at one station.



Immediate notification

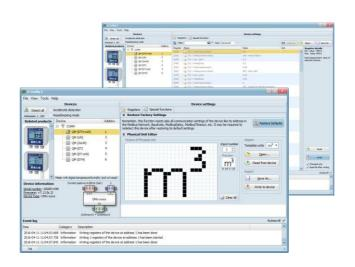
After detecting emergency states, **SimCorder Soft** in the Alarm or Network versions generates text messages (an external GSM modem is required) and e-mails about the same and sends them to applicable telephone numbers (max. 5 numbers) and e-mail addresses. This enables to immediately respond in case of such situations as system failure or exceeding the permissible measuring parameters.

Depends on needs there are following versions of SimCorder Software:

	BASIC	ALARM	NETWORK	
Features		ALAKM	SERVER	TERMINAL
USB dongle key with license required	✓	✓	✓	
semiSCADA	✓ *	✓ *	✓ *	
Data measurement on demand	✓	✓	✓	
Direct cooperation with data loggers	✓	✓	✓	
Easy devices reconfiguration	✓	✓	✓	
Alarm state signalization	✓	✓	✓	✓
Alarm forwarding to external devices		✓	✓	
GSM and e-mail notification		✓	✓	
Remote network			✓	✓

^{*} functionality resulting from the license

■ S-Config 2



S-Config 2 software can be downloaded free

Monitoring from anywhere

SimCorder

 $\textbf{S-Config 2} \ is \ free \ software \ used \ for \ configuring \ the \ HLXS ensline \ devices.$

The software is used for a simultaneous detection of devices in multiple Modbus RTU networks and provides users with a possibility of changing the configuration of most of the devices. There is a list of registers presented for each detected device. The registers can be modified by users. The lists also include additional information concerning device parameters, such as: type, address, baud rate, etc.

The HLXSens line devices can provide detailed information concerning their properties. In particular, the information includes:

device type

A computer with SimCorder Soft installed in the Network SERVER version may share recorded data and system information

such as emergency states via the internet. The data can be viewed as tables or diagrams or exported to various file formats on

a computer with the Network TERMINAL version installed. The Network TERMINAL version also allows to print reports based

on the above data. An insight into the entire system is possible from anywhere and at any time.

- serial number,
- firmware version,
- inputs type,
- outputs type and number.

Additional functionality available for HLXSens line within the software is elaboration of personalised graphic units, displayed at measurements (e.g.: m³, l/h, kPa, °F, etc.)

8

Accessories

Cable probes



PPQ-612-00-X-X

Cable probe Ø18, L=90 mm, w/o cable, housing SS 316L, filter FPQ-P350



PPQ-612-XX-X-X

Cable probe Ø18, L=90 mm, housing SS 316L, filter FPQ-P350



PPQ-621-XX-X-X

Cable probe \emptyset 12, L=200 mm, housing SS 316L, filter from SS mesh 25 μ m



PPQ-622-XX-X-X

Cable probe Ø12, L=300 mm, housing SS 316L, filter from SS mesh 25 μm

Ordering:

PPQ-612-00-X-X

measurement of:

- 2: temperature
- 3: temperature & humidity

connector type:

- 2 : connector, operating temp. -30 ÷ +80°C
- 4 : connector, operating temp. -30 ÷ +120°C (only for cable connections)

Ordering:

PPQ-612-<u>XX-X-X</u>

PPQ-621-<u>XX</u>-<u>X</u>-<u>X</u>

PPQ-622-<u>XX-X</u>-<u>X</u>

measurement of:

- 2 : temperature
- ${\bf 3}$: temperature & humidity

connector & cable type:

- 1 : gland, PUR covered, operating temp. -30 ÷ +80°C
- **3** : gland, TPE covered, operating temp. -30 ÷ +120°C

cable length:

05 (0,5m), **10** (1m), **15** (1,5m),

20 (2m), 25 (2,5m), 30 (3m)

Filters



FPQ-P350

Teflon filter (PTFE) with increased resistance against splashing water, non-absorbent surface, does not rust, operating temperature -30 ÷ +120°C

Mounting accessories

HPO-FS12

Flat circular flange for Ø12 probes, SS 316L



HPQ-W1218

Wall mounting bracket for Ø12 and Ø18 probes, SS 316L





HPQ-TS12

Thread bracket for Ø12 probes, SS 316L, M20x1,5



HPQ-CGS18

Thread bracket for Ø18 probes, M25x1,5



Accessories

Connection accessories



CPQ-00

M12 connector, 4-pin, w/o cable for PPQ-612 probes, operating temp. -30 ÷ +80°C



CPX-30

M12 connector, 4-pin, cable 3 m, for PPQ-612 probes

Ordering:

CPX-30

operating temp.:

Q: standard: -30 ÷ +80°C, cable TPU covered **T**: expanded: -30 ÷ +120°C, cable TPE covered

Additional accessories



SIR-15

InfraRed remote controllers may be used as external programming keyboard for all SIMEX devices equipped with IR receivers and remote programming functions. Pressing of any local IR controller key, causes transmission of it's code to the device. Functions of particular keys depend on devices features.

Power supply voltage: Operation range:

6V DC - 4 alkaline batteries type LR44 from 0,5 to 5 m (depend on programmed device features)



SCL-QM Case lock - access is safeguarded by means of insert lock

CALIBRATION CERTIFICATE



SRS-U4

Converter is designed to connect a USB host to slave devices equipped with RS-485 interface. The PC with special software can be used as a host. The **SRS-U4** unit guarantees full galvanic isolation between USB and RS-485 circuits. The converter can work with any devices equipped with RS-485 interface and contains integrated circuit which supports USB 1.1 and USB 2.0 standards. The main purpose is connection of PC host computer with industrial data acquisition and visualisation systems based on RS-485 interface.

The SRS-U4 can be also manufactured with DIN mounting adaptor.



LSQkit Lid supports (2 pcs)



Calibration certificates

Standard calibration certificate, in 1 point, issued by Simex laboratory, free of charge			
SCCI-T	1 temperature channel (1 point: 25°C)		
SCCI-TH	1 temperature channel (1 point) + 1 relative humidity channel (2 points: 20%/70% RH@25°C)		

Paid calibration certificate, in 3 points, issued on request by Simex laboratory:		
SCCP-T	1 temperature channel (3 points: 15°C, 25°C, 35°C)	
SCCP-TH	1 temperature channel (3 points) + 1 relative humidity channel (3 points: 50% RH@15°C, 70% RH@25°C, 50% RH@35°C)	

accredite	edited laboratory:			
ACCP-T	1 temperature channel (3 points: 15°C, 25°C, 35°C)			
ACCP-TH	1 temperature channel (3 points) + 1 relative humidity channel (5 points: 50% RH@15°C, 30%/50%/70% RH@25°C, 50% RH@35°C)			

Paid calibration certificate, in 3 points, issued on request by

Ordering

HLX-Sens

QM-XXX-XX-X-X-XX-X-10-3-X

probe version: -

100-00-0: without probe

211-00-0: radial, Ø 18 mm, L=40 mm **212-00-0** : radial, Ø 18 mm, L=90 mm **213-00-0** : radial, Ø 18 mm, L=145 mm **421-00-0**: axial, Ø 12 mm, L=200 mm **422-00-0**: axial, Ø 12 mm, L=300 mm

612-00-2: radial connector, no cable, Ø 18 mm, L=90 mm

612-XX-X: cable, Ø 18 mm, L=90 mm 621-XX-X: cable, Ø 12 mm, L=200 mm **622-XX-X**: cable, Ø 12 mm, L=300 mm

connector & cable type:

- 1: gland, PUR covered, operating temp. -30 ÷ +80°C
- 2: connector for Ø 18 mm probe, TPU covered, operating temp. -30 ÷ +80°C
- $\bf 3$: gland, TPE covered, operating temp. -30 \div +120°C
- 4: connector for Ø 18 mm probe, TPE covered, operating temp. -30 ÷ +120°C

cable length:

05: L=0,5 m 10 : L=1 m 15: L=1,5 m

20 : L=2 m 25: L=2,5 m **30**: L=3 m

number of available glands:

2:2 pcs

3:3 pcs

4:4 pcs

5: 5 pcs (does not apply to radial & axial probes)

display:

0 : none

1: LCD, 128 x 64 pixels

outputs:

00: none

11:2 x E REL

21: 1 x AO (0/4-20 mA, active, non-isolated) + 1 x E REL

31: 1 x AO (4-20 mA, passive, isolated) + 1 x E REL

41: 1 x AO (0-10V, active, non-isolated) + 1 x E REL

22: 2 x AO (0/4-20 mA, active, non-isolated) **33**: 2 x AO (4-20 mA, passive, isolated)

44: 2 x AO (0-10V, active, non-isolated)

measurement 2:

0: none

1: universal input (I, U, RTD, TC)

measurement 1:

1: universal input (I, U, RTD, TC) - without probe

2 : temperature probe


3 : temperature & humidity probe

Probe version:

HLXSens 200 radial probe **HLXSens 400**







Glands configuration:

- for HLXSens 100 and 400

2 pcs







- for HLXSens 200 and 600











Digitron Italia S.r.I.
Via ASI Consortile, n° 7
03013 Ferentino (FR)
Italia
Tel (+39) 0775 392052
Fax (+39) 0775 223835
www.digitron-italia.com
info@digitron-italia.it